

loS GO-EV Site Elevations

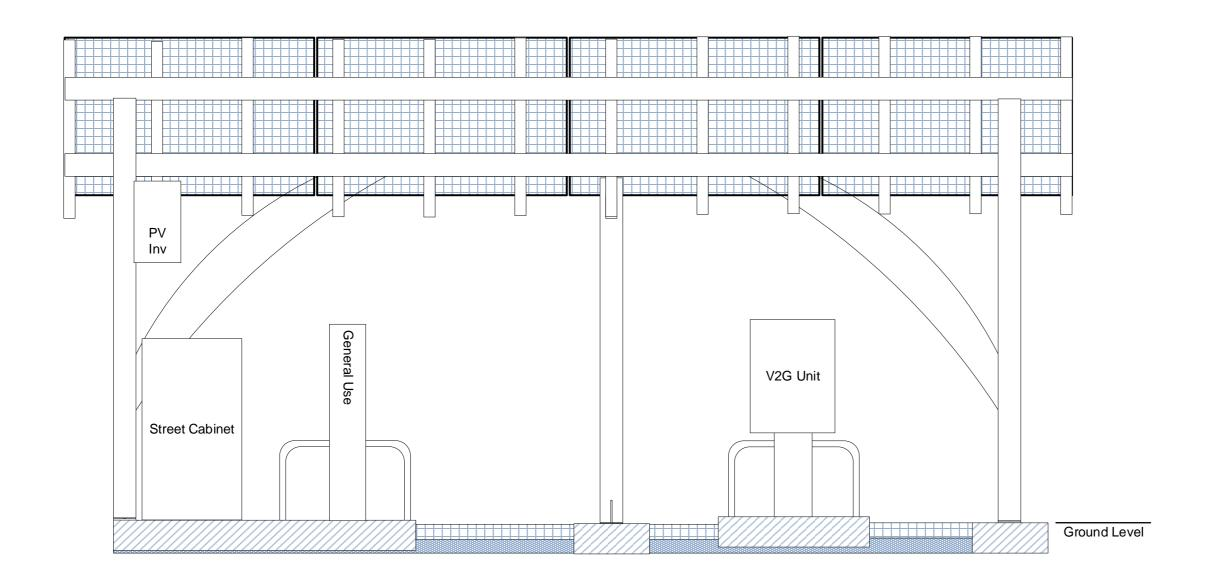
Notes

Diagram showing front (South) elevation of carport installation with associated EV charging and supply equipment.

Project	IoS GO-EV
Client	IoSCV
Date	10/05/2020
Scale	1:25
Drawn	DJH
Drawing	GO-EV Site 15A South Elevation
Revision	02

Designed By





IoS GO-EV Site Elevations

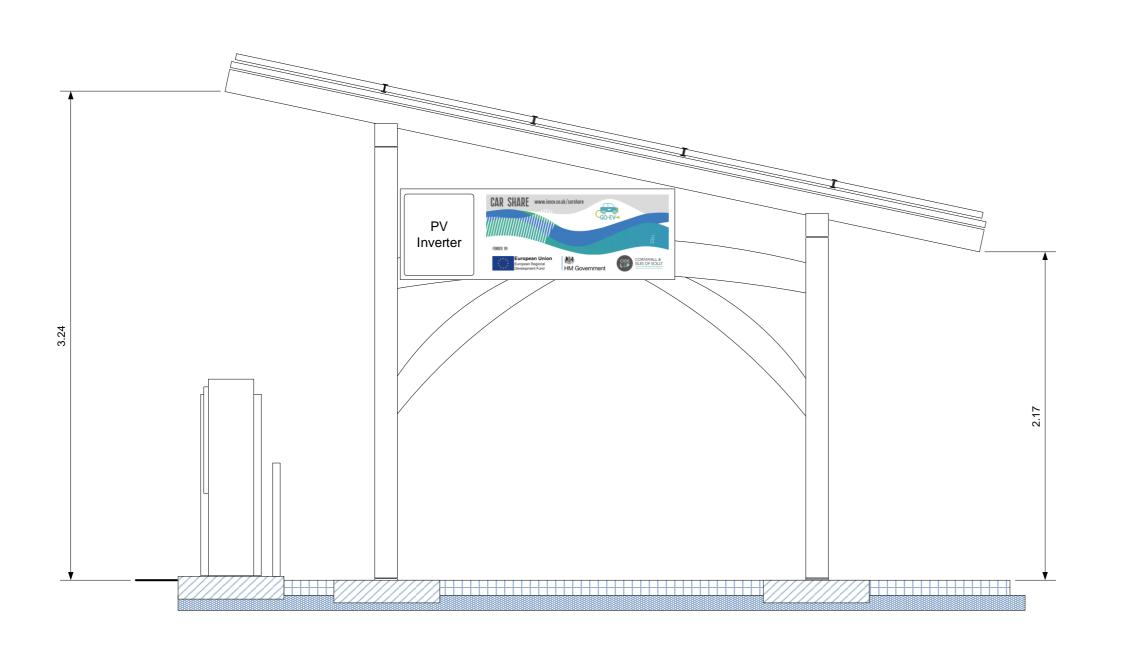
Notes

Diagram showing rear (North) elevation of carport installation with associated EV charging and supply equipment.

loS GO-EV
IoSCV
10/05/2020
1:25
DJH
GO-EV Site 15A North Elevation
02

Designed By





IoS GO-EV Site Elevations

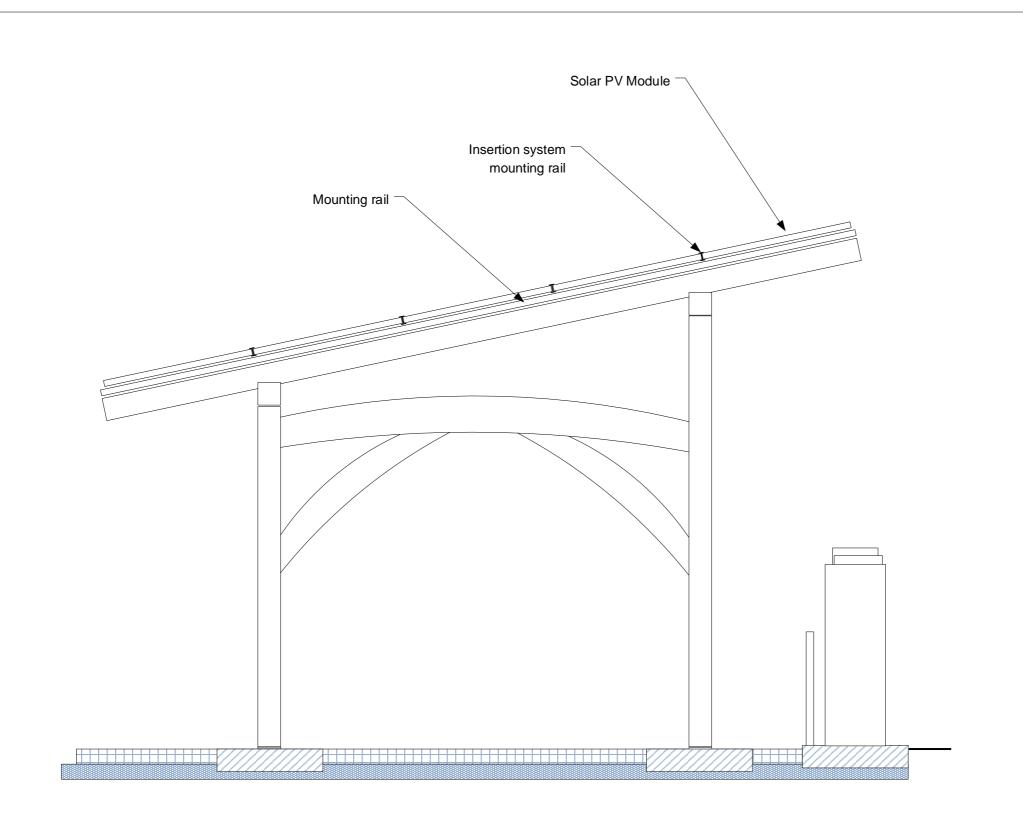
Notes

Diagram showing left side (West) elevation of carport installation with associated solar, EV charging and supply equipment

Project	loS GO-EV
Client	IoSCV
Date	10/05/2020
Scale	1:25
Drawn	DJH
Drawing	loS GO-EV Site 15A West Elevation
Revision	02

Designed By





IoS GO-EV Site Elevations

Notes

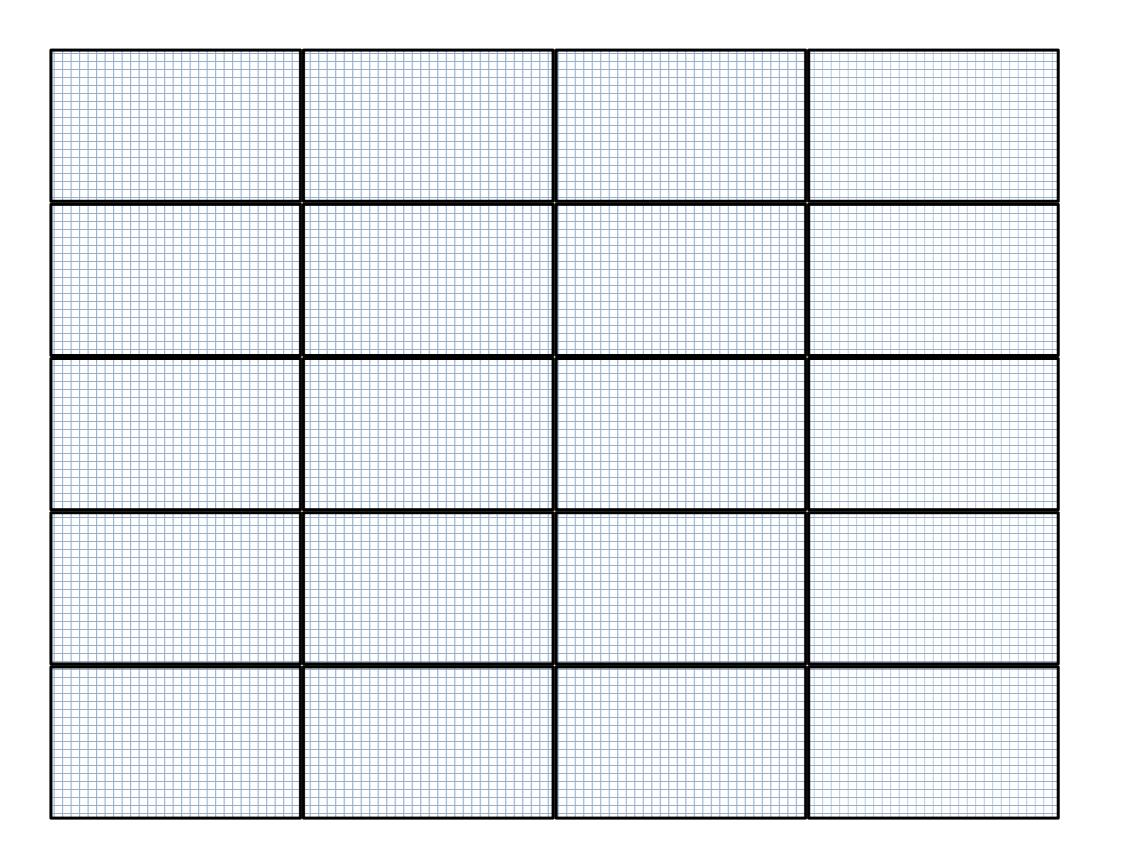
Diagram showing side cross section elevation of carport and solar, EV charging and supply equipment installation.

R01 First Version

Project	loS GO-EV
Client	IoSCV
Date	10/05/2020
Scale	1:25
Drawn	DJH
Drawing	GO-EV Site 15A East Elevation
Revision	02

Designed By





IoS GO-EV Site Elevations

Notes

Diagram showing PV roof plan of carport

Project	loS GO-EV
Client	IoSCV
Date	10/05/2020
Scale	1:25
Drawn	DJH
Drawing	GO-EV Site 15A Roof plan

Designed By

Revision



01