

IoS GO-EV Site Elevations

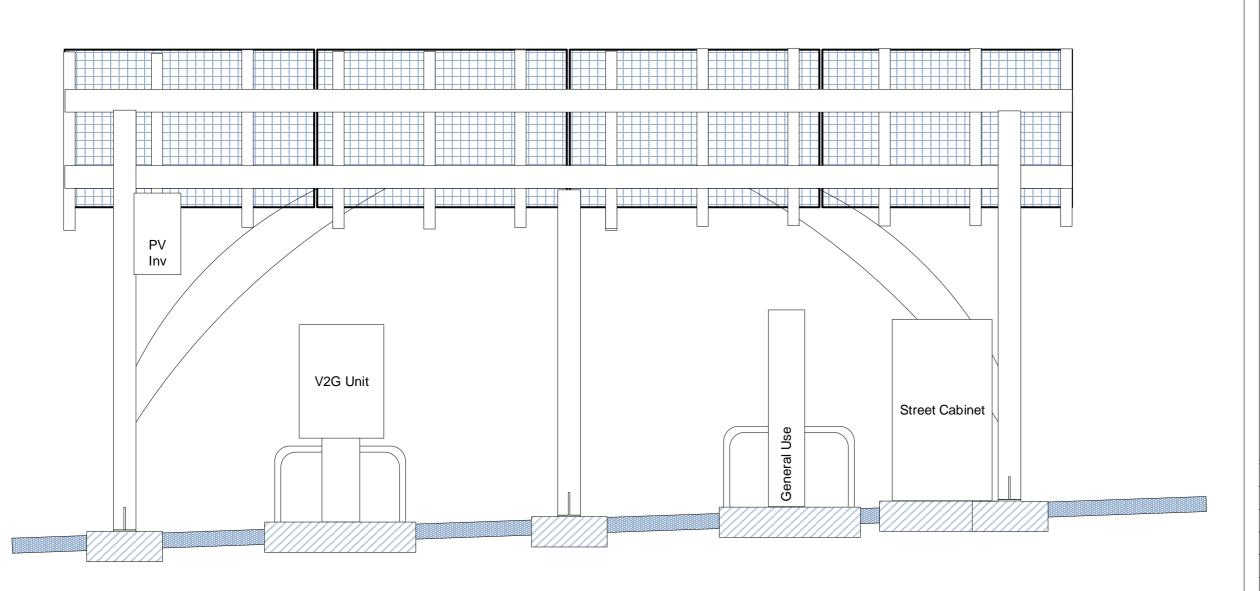
Notes

Diagram showing South elevation of carport installation with associated EV charging and supply equipment.

Project	loS GO-EV
Client	IoSCV
Date	10/05/2020
Scale	1:25
Drawn	DJH
Drawing	GO-EV Site 15A South Elevation
Revision	02

Designed By





IoS GO-EV Site Elevations

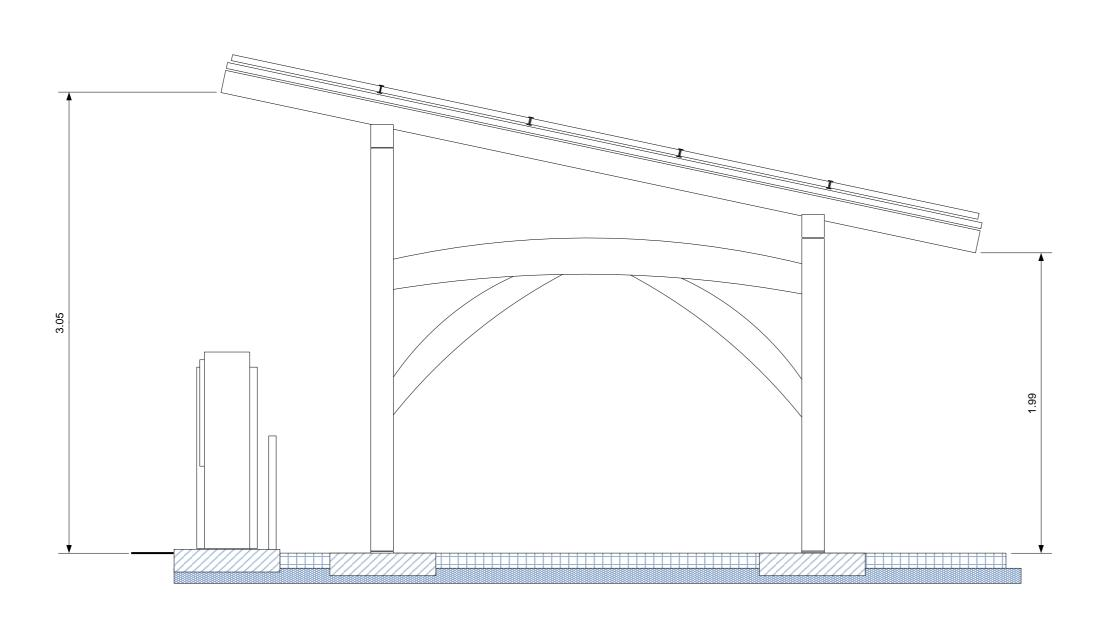
Notes

Diagram showing North elevation of carport installation with associated EV charging and supply equipment.

Project	loS GO-EV
Client	IoSCV
Date	10/05/2020
Scale	1:25
Drawn	DJH
Drawing	GO-EV Site 15A North Elevation
Revision	03

Designed By





IoS GO-EV Site Elevations

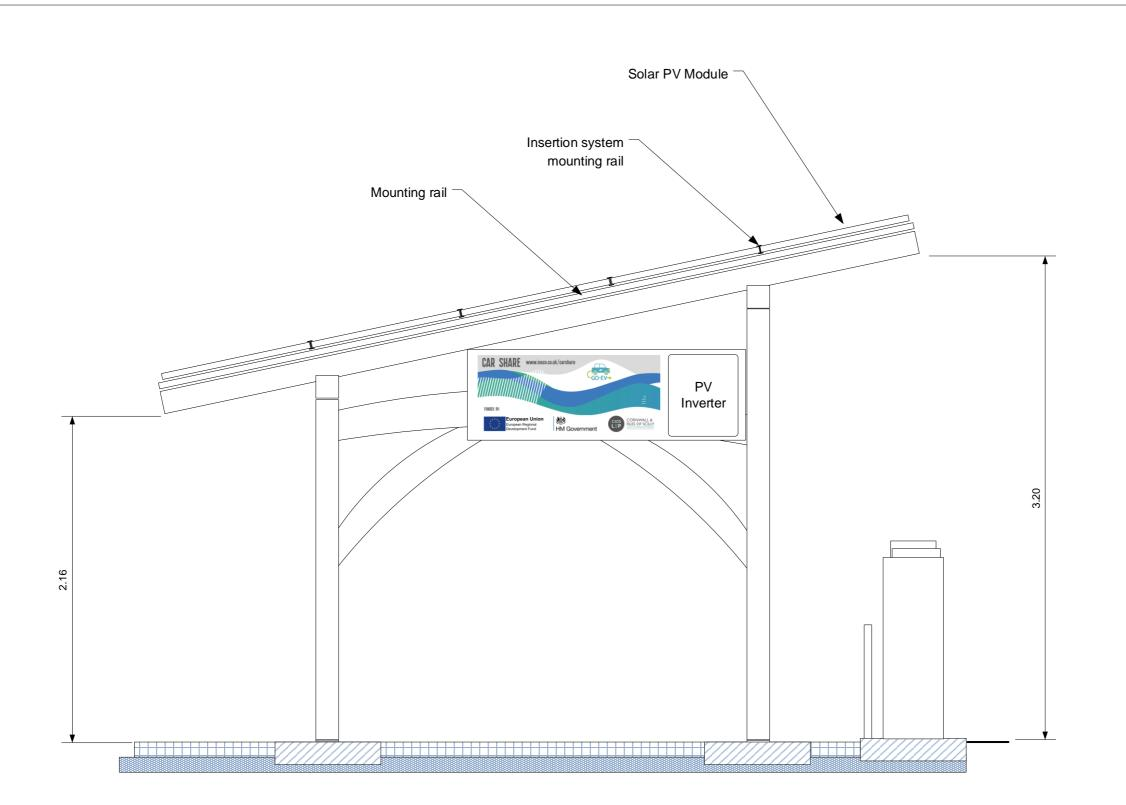
Notes

Diagram showing left side (West) elevation of carport installation with associated solar, EV charging and supply equipment

Project	loS GO-EV
Client	loSCV
Date	10/05/2020
Scale	1:25
Drawn	DJH
Drawing	loS GO-EV Site 15A West Elevation
Revision	02

Designed By





IoS GO-EV Site Elevations

Notes

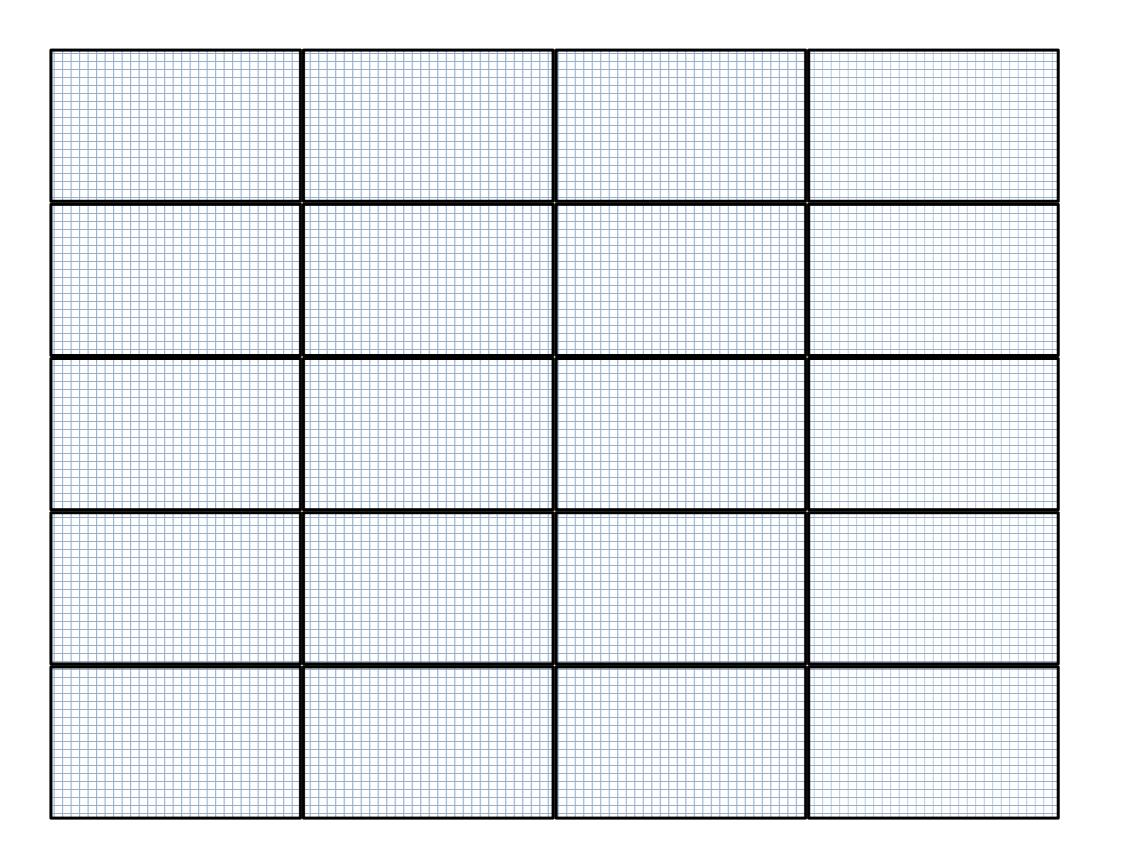
Diagram showing side cross section elevation of carport and solar, EV charging and supply equipment installation.

R01 First Version

Project	loS GO-EV
Client	IoSCV
Date	10/05/2020
Scale	1:25
Drawn	DJH
Drawing	GO-EV Site 15A East Elevation
Revision	02

Designed By





IoS GO-EV Site Elevations

Notes

Diagram showing PV roof plan of carport

Project	loS GO-EV
Client	IoSCV
Date	10/05/2020
Scale	1:25
Drawn	DJH
Drawing	GO-EV Site 15A Roof plan

Designed By

Revision



01