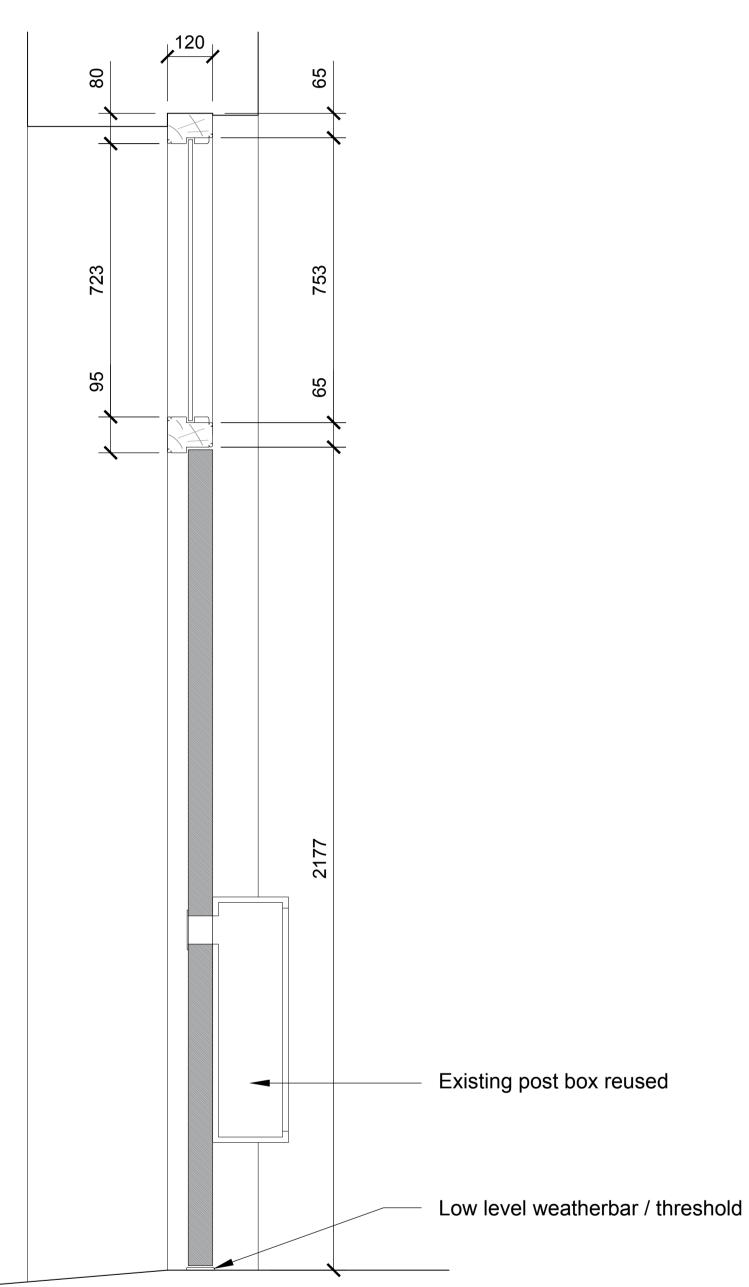


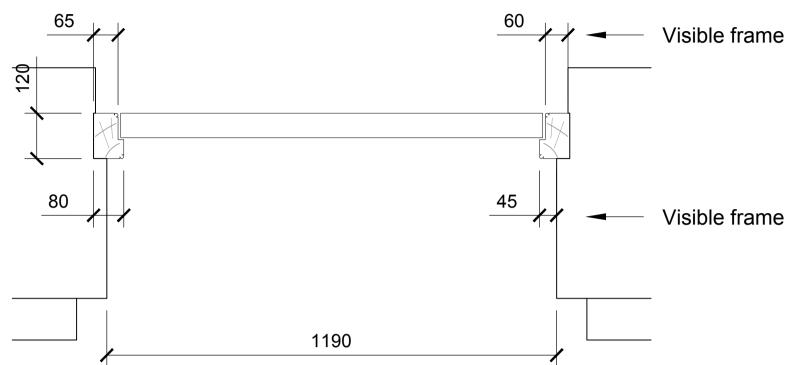
PROPOSED ELEVATION

SCALE - 1:10



PROPOSED SECTION B-B

SCALE - 1:10

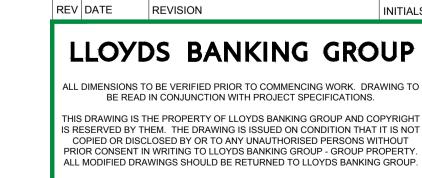


PROPOSED SECTION A-A

SCALE - 1:10

NOTE:

- New hardwood door and frame to match existing. Sizes shown including frame sections are shown indicative and are subject to final site measure by joinery manufacturer.
- 2. New decoration to match existing, colour and finish.



GROUP PROPERTY

BRISTOL - PO Box 112, Canons House, Canons Way, BRISTOL, BS99 7LB EDINBURGH -Sighthill South, 12 Bankhead Crossway South, EDINBURGH, EH11 4EN HALIFAX - Trinity Road, HALIFAX, West Yorkshire, HX1 2RG

PROJECT ADDRESS	SCALE
Brand - Lloyds	A1 - 1:10
St. Mary's Isles Of Scilly	A3 - 1:20
P.O. Box 2	
ST MARY'S TR21 0PW	DATE
DRAWING DESCRIPTION	07/12/2020
Typical Details	DRAWN BY
Entrance Door and Frame	
	RH
DRAWING NUMBER	REVISION
50252700-AR01-00-0902	_

RECEIVED

By Tom Anderton at 4:04 pm, Dec 18, 2020